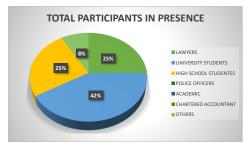

LESSON 15 - 29/03/2023

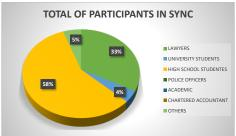
TOTAL	246
TOTAL PARTICIPANTS 29/	03/2023
LAWYERS	27
UNIVERSITY STUDENTS	26
HIGH SCHOOL STUDENTES	106
POLICE OFFICERS	33
ACADEMIC	3
CHARTERED ACCOUNTANT	2
OTHERS	49



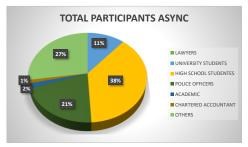
TOTAL 12	
TOTAL PARTICIPANTS IN PRESENCE	
LAWYERS	3
UNIVERSITY STUDENTS	5
HIGH SCHOOL STUDENTES	3
POLICE OFFICERS	0
ACADEMIC	0
CHARTERED ACCOUNTANT	0
OTHERS	1





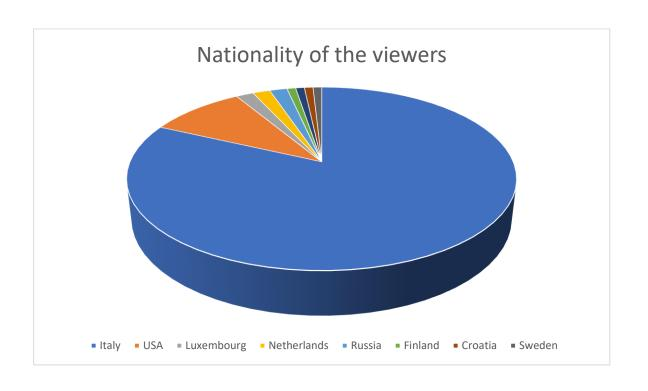


TOTAL	161
TOTAL PARTICIPANTS A	SVNC
LAWYERS	O C
UNIVERSITY STUDENTS	18
HIGH SCHOOL STUDENTES	61
POLICE OFFICERS	33
ACADEMIC	3
CHARTERED ACCOUNTANT	2
OTHERS	44



29 March – Website

	Acquisizione		
Paese	Utenti ↓	Nuovi utenti	Sessioni
	115 % del totale: 100,00% (115)	88 % del totale: 100,00% (88)	135 % del totale: 100,00% (135)
1. Italy	95 (81,90%)	72 (81,82%)	113 (83,70%)
2. United States	11 (9,48%)	10 (11,36%)	11 (8,15%)
3. Luxembourg	2 (1,72%)	0 (0,00%)	3 (2,22%)
4. Netherlands	2 (1,72%)	1 (1,14%)	2 (1,48%)
5. Russia	2 (1,72%)	1 (1,14%)	2 (1,48%)
6. H Finland	1 (0,86%)	1 (1,14%)	1 (0,74%)
7. France	1 (0,86%)	1 (1,14%)	1 (0,74%)
8. Croatia	1 (0,86%)	1 (1,14%)	1 (0,74%)
9. 🏣 Sweden	1 (0,86%)	1 (1,14%)	1 (0,74%)



29 March – Social Networks

INSTAGRAM		
Reach accounts	Interactions	Total followers
642 (+322%)	63 (+215%)	259 (+3,1%)

TWITTER		
Impressions	Profile visitors	Engagements
23	0	2

LINKEDIN	
Visualizations	Impressions
105	6

FACEBOOK	
Post	Like
2	11 (5+6)

